**CATCHES & LATCHES** 



26~38

## **SLIDING DOOR LATCH**



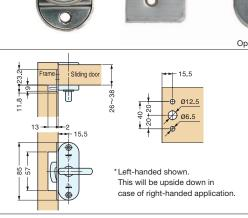
## **HHC-85**



• Door latch with indicator.

- Slim design suitable for various application.
- Large lever for easy operation.
- Non-handed.
- For door thickness 26 ~ 38mm.

ø4.5, ø8.5



Opposite Side (3-11/32") 24 30 (3-11/32" 24 79⊦ 40 30 2 2 30.4 ø4.5, ø7.5 30.5 **4**2.5 **•** 6.5 M4×22 (SUS304) <del>-</del>-35 -(1-3/8")

Inatallation

Item No.	Weight (g)	Box (pcs)	Carton (pcs)
HHC-85	120	6	30

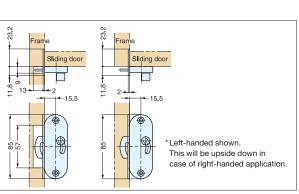
Material	Finish	
304 Stainless Steel, Brass	Satin	

## **SLIDING DOOR LATCH**

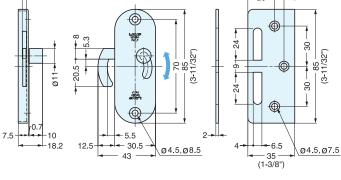








- Surface mount type door latch with noticeable indicator.
- Simply slide up and down the knob to lock / unlock.
- Slim design suitable for various application.Non-handed.



Item No.	Weight (g)	Box (pcs)	Carton (pcs)
HC-85	120	20	100

Material	Finish	
304 Stainless Steel, Brass	Satin	

2.5-